

# **Web Tension Transmitter**





#### **FEATURES**

- Ultra high speed 120 update-per-second, isolated 4-20mA current output
- · Compact, full function web tension indication/control
- DIN Rail mount capability
- 700,000 count resolution; eight millisecond sample rate
- Two (2) load cells per tension zone
- 8 open collector discrete setpoint outputs

### **DESCRIPTION**

PS-2010T Transmitters offer precision web tension measurement for applications that require а small, full function indicator/controller. Packaged much like a mini-PLC 'brick', units can be DIN rail mounted inside any existing cabinet. The standard RS-485 serial port interfaces easily with PLC/DCS systems using conventional ASCII or optional Modbus RTU protocol. A high speed, high resolution, isolated (16 bit) 4-20mA analog output provides the perfect input for a brake/clutch motor controller.

Simple set-up and calibration is performed using the integral LCD display and keypad assembly. Digital calibration techniques eliminate the need for costly, cumbersome machine "strapping" in most applications and greatly simplify the calibration of systems that do require loading. Standard

units also include Dynamic Digital Filtering and eight setpoints.

Both the front panel display and the 16 bit analog output are updated every 8.3 milliseconds (120 updates per second). This rate provides precise control for web applications running at 2000 feet per minute and faster.

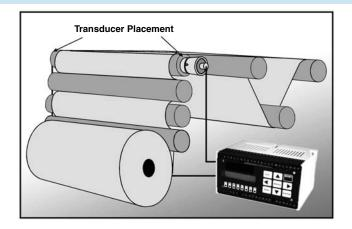
Quick calibration and setup procedures save time, money, and even field service calls. On-line diagnostics continuously monitor system performance and alert service personnel to potential problems before they happen.

The 2010 offers a cost effective, reliable solution for the OEM and system integrator.

## **APPLICATIONS**

- Paper machines
- Film/foil/filament converting
- Textile web measurement
- Roofing machines

# **CONFIGURATION**



## Web Tension Transmitter



## **SPECIFICATIONS**

**Performance** 

Resolution Displayed Resolution

Conversion Speed

Displayed Sensitivity

Noise

Full Scale Range Bipolar Direction Input Impedance **Excitation Voltage** Linearity

Step Response **Transducer Supply** 

> Excitation Gage Resistance Gage Type

Number of Load Cells

**Environment** 

Operating Temperature -10 to 50°C (15 to 122°F) Storage Temperature Temp Coefficient Zero

Temp Coefficient Span Operating Humidity

**Electrical** Voltage (AC)

Voltage (DC) Power

Display

Type **Active Digits** 

Display Units

Analog Output; 16 Bit D-A

Current

4-20mA - 500 ohm max.

0000<u>0000000</u>0000<u>000</u>

▲

1.048.576 total counts

8.3 to 133msec (5-selections) (7.5 to 120 updates/second)

0.4µV per count (min. filt setting)

700.000 counts

0.05µV per count

±100% full scale

10Vdc @ 240mA

±0.003% full scale

foil (2-3mV/V).full bridge

-25 to 80°C (-10 to 175°F)

95% rh non-condensing

117/230Vac ±15% @ 50/60Hz

12 watts typical, 18 watts max

16 digit alpha numeric 0.24" high

two (2) cells per tension zone

10m-ohms min

one conversion

10 Volts DC

350 Ohms

±2ppm/°C

±7ppm/°C

24Vdc @ 1A

single line LCD

PLI, LB, KG, N, N/M

 $\pm 3.5 mV/V$ 

Communications

Serial RS485/422

full or half duplex ASCII protocol 7 or 8 data bits- selectable

odd, even or no parity- selectable Baud Rates 300, 600, 1200, 2400,

4800, 9600, or 19200

Special Interface (Optional)

Modbus RTU Slave

Remote Inputs - 4

TTL or dry contact closure Type Functions total tension, zero and print

Low 0.0 to 0.4Vdc High 4.0 to 24Vdc

**Set Point Outputs - 8** 

Type open collector (current sinking)

Operating Voltage 5 - 35Vdc 1.2Vdc @ 35mA ON Voltage 0.8Vdc @ 1mA 0.04A @ 35Vdc OFF State Leakage

Power external supply required

**Approvals** 

**CSA** Class I, Div. 2; Groups A, B, C,

(when mounted in a CSA

certified enclosure)

**Enclosure Mounting Dimensions** 

Standard Unit 5.8 x 3.0 x 4.3in. LxWxD DIN rail or wall mount

weight approx 3 pounds

Single Unit NEMA 4X 11.73 x 9.85 x 6.13in. LxWxD with

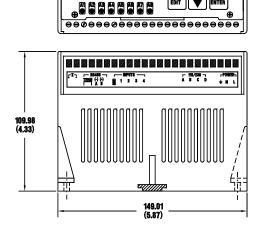
Enclosure single DIN rail mounting strip Double Unit NEMA 4X 13.7 x 11.8 x 6.5in. LxWxD with two Enclosure

DIN rail mounting strips

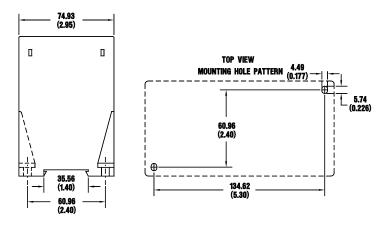
**Materials** 

Enclosure (standard) polycarbonate

# **OUTLINE DIMENSIONS**



## Dimensions shown in mm (in.)







Vishay Precision Group

# **Disclaimer**

ALL PRODUCTS, PRODUCT SPECIFICATIONS AND DATA ARE SUBJECT TO CHANGE WITHOUT NOTICE.

Vishay Precision Group, Inc., its affiliates, agents, and employees, and all persons acting on its or their behalf (collectively, "Vishay Precision Group"), disclaim any and all liability for any errors, inaccuracies or incompleteness contained herein or in any other disclosure relating to any product.

The product specifications do not expand or otherwise modify Vishay Precision Group's terms and conditions of purchase, including but not limited to, the warranty expressed therein.

Vishay Precision Group makes no warranty, representation or guarantee other than as set forth in the terms and conditions of purchase. To the maximum extent permitted by applicable law, Vishay Precision Group disclaims (i) any and all liability arising out of the application or use of any product, (ii) any and all liability, including without limitation special, consequential or incidental damages, and (iii) any and all implied warranties, including warranties of fitness for particular purpose, non-infringement and merchantability.

Information provided in datasheets and/or specifications may vary from actual results in different applications and performance may vary over time. Statements regarding the suitability of products for certain types of applications are based on Vishay Precision Group's knowledge of typical requirements that are often placed on Vishay Precision Group products. It is the customer's responsibility to validate that a particular product with the properties described in the product specification is suitable for use in a particular application.

No license, express, implied, or otherwise, to any intellectual property rights is granted by this document, or by any conduct of Vishay Precision Group.

The products shown herein are not designed for use in life-saving or life-sustaining applications unless otherwise expressly indicated. Customers using or selling Vishay Precision Group products not expressly indicated for use in such applications do so entirely at their own risk and agree to fully indemnify Vishay Precision Group for any damages arising or resulting from such use or sale. Please contact authorized Vishay Precision Group personnel to obtain written terms and conditions regarding products designed for such applications.

Product names and markings noted herein may be trademarks of their respective owners.

Document No.: 63999 www.vishaypg.com Revision: 27-Apr-2011