

EPCOS Product Brief 2015

Power Quality Solutions

PQSine Series of Active Harmonic Filters and Power Optimizers

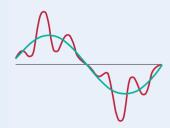
EPCOS has been offering a comprehensive range of key components for power factor correction (PFC) and power quality solutions (PQS) for many years. In the past, most consumer loads were linear, i.e. when they were connected to a sinusoidal voltage, the current was also sinusoidal. In the meantime, the use of power electronics has significantly increased. These devices are usually non-linear, i.e. when connected to a sinusoidal voltage they produce non-sinusoidal currents which may create problems for other devices.

Besides passive filters, more and more active harmonic filters are now used, especially where the PF is close to 1 and harmonic disturbances change frequently.

The PQSine series of active filters and power optimizers from EPCOS

- Eliminate harmonics up to the 50th order
- Offer dynamic VAR compensation
- Balance the load actively to all phases
- Offer high performance
- Have a three-level topology
- Improve power quality and enhance system reliability
- Ensure integrated overload, overvoltage and undervoltage protection
- Ensure low life-cycle costs thanks to a modular concept and low losses.







The cleaner the grid, the greater the benefit

EPCOS active harmonic filters and power optimizers help to eliminate harmonic pollution from the grid, reduce power quality problems and use energy more efficiently and reliably.

Harmonic pollution is a growing problem with the increasing use of power electronics and non-linear loads (such as variable speed drives, UPS, computers, servers, TV sets, etc.).

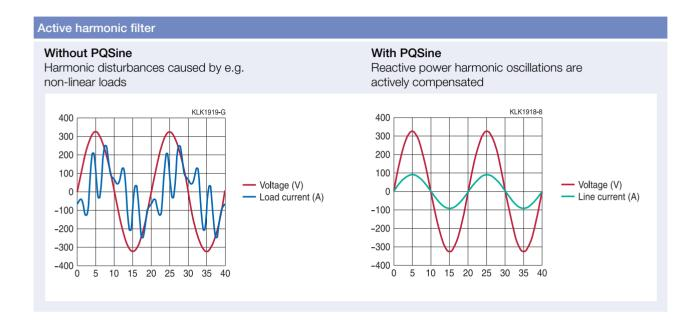
The presence of harmonics increases the RMS current in power networks. The circulation of harmonic currents through the system impedance creates voltage harmonics which produce voltage distortions and thus deteriorate the quality of the supply voltage. This leads to higher operating and energy costs, production/process downtimes, overheating and malfunction of equipment.

The active harmonic filters and power optimizers of the PQSine series from EPCOS are based on the latest state of the art in power electronics technology. They are installed in parallel to the polluting loads. The active filter analyzes the line current and its associated harmonics and generates a compensation current which neutralizes the harmonic currents and creates an almost sinusoidal waveform (see Figure 1).

Figure 2 shows the total current harmonic distortion without PQSine. Figure 3 shows the result with activated PQSine, namely a cleaner grid.

In addition to eliminating the harmonics, the PQSine active filter and power optimizer also actively balances the loads to all three phases, performs dynamic VAR compensation and even some transient compensation. These features avoid line resonance and ensure high performance and reliability.





General information

The PQSine series is an active harmonic filter system designed to eliminate harmonic oscillations and consequently reduce costs. PQSine monitors the current signal and compensates the unwanted elements of the measured current. Thus, the filter ensures harmonic suppression independently of the number of loads. It also corrects the power factor, improving the system efficiency while reducing harmonic pollution.

Features

- Harmonic compensation up to 50th harmonic (individually selectable)
- Flicker compensation
- Ultra-fast reactive power compensation (inductive and capacitive)
- Load balancing between phases and unloaded neutral wire
- Compact design
- Modular system extendable from 60 A to 600 A
- Grid resonance detection
- Advanced digital control with SDC (Selective Direct Control) algorithm
- Ethernet and Ethercat system for interconnection
- User-friendly menu operation
- High performance and reliability
- Insensitive to network conditions
- Simple installation

Typical applications

Fast current harmonics and reactive power suppression e.g. for:

- Data centers
- UPS systems
- Green power generation (e.g. photovoltaics and wind turbines)
- Sensitive equipment manufacturing (e.g. silicon wafer production, semiconductor production)
- Industrial production machines
- Electrical welding systems
- Plastic industry machinery (extruders, injection molders)
- Office buildings and shopping centers (3rd and triple harmonic cancellation and neutral conductor unloading)

Safety features

- Highest safety and reliability
- Overload protection
- Internal short-circuit protection
- Overheating protection
- Overvoltage and undervoltage protection
- Inverter bridge protection
- Resonance protection
- Fan fault alarm

Depending on the requirements, EPCOS offers either complete panels, wall-mounted cabinets or modules.







*) For 600 A, two 300 A cabinets are needed

Modular system – up to 300 A in one cabinet

The state-of-the-art modular design of the PQSine series offers the advantage of being prepared for future filter power requirements: the slots in each cabinet are ready to receive up to 5 PQSine modules.



PQSine - 60 A

- Consisting of:
- 1 60 A PQSine module
- 1 SU current transformer sensor unit
- 1 LCD touch screen 7" control / display unit

PQSine - 120 A

Consisting of:

- 2 60 A PQSine modules
- 1 SU current transformer sensor unit
- 1 LCD touch screen 7" control / display unit

PQSine - 180 A

Consisting of:

- 3 60 A PQSine modules
- 1 SU current transformer sensor unit
- 1 LCD touch screen 7" control / display unit

PQSine - 240 A

Consisting of:

- 4 60 A PQSine modules
- 1 SU current transformer sensor unit
- 1 LCD touch screen 7" control / display unit

PQSine - 300 A

Consisting of:

- 5 60 A PQSine modules
- 1 SU current transformer sensor unit
- 1 LCD touch screen 7" control / display unit

Active filter module (60 A)



60 A PQSine module front side




60 A PQSine module rear side: fork-plug spring connectors for fast, reliable and easy connection to the busbars of the cabinet

- Standardized 60 A active filter modules
- Three-phase 4-wire (3P4W) version for neutral current correction or three-phase 3-wire (3P3W) version for correction of phase currents only
- Floating-point 32 bit DSP, FPGA (integrated)
- Switching / control frequency 24/48 kHz
- Reaction time: 21 µs
- Selective direct control algorithm
 ⁿ
 (no internal FFT algorithm needed)
- Compensation up to 50th harmonic (individually selectable)
- Individually selectable degree of harmonic reduction
- Simple electrical connection of power and control wiring

*) Patent pending

TFT color control / display touch screen unit (7" / 12.1")



- For mounting in the panel front
- Protection class: IP65
- LED backlight
- Intensity: 450 cd/m²
- Input: touch screen 4-wire resistive
- For parameter setting, status indication, alarm setting, monitoring, event logging
- Operating system: embedded Linux
- Communication: Ethercat Master, Ethernet TCP/IP
- Interface: USB, 3x opto-insulated input, 2-relay output display bus
- Operating temperature: -20 ... + 55 °C
- Firmware update via SD card possible
- Dimensions (W x H x D): 230 x 168 x 56 mm (7"); 340 x 270 x 53 mm (12.1")
- Weight: 1 kg (7"); 2 kg (12.1")

SU active sensor unit



- Interface for active sensor bus
- Connection box for external current sensors
- Module requirement (max. 5 modules per unit)
- Source or load-side selectable, primary current range 100 A to 2500 A, secondary current 1 A

TFT color control / display touch screen unit in rugged equipment case (7" / 12.1")



 Needed for parameterization of PQSine modules ordered without the 7" / 12.1" TFT color control / display touch screen unit, for instance.

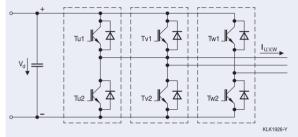
Advantages of PQSine three-level NPC topology

The PQSine range operates on the basis of a three-level Neutral-Point-Clamped (NPC) topology circuit. As can be seen from the diagrams below, the conventional two-level circuit configuration consists of 6 IGBTs (two IGBT power devices in each phase leg and current path). In case of a three-level topology, the circuit configuration consists of 12 IGBTs (four IGBT power devices in each phase leg and current path).

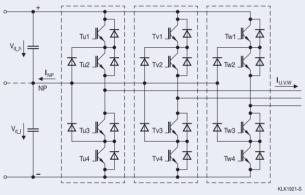
The three-level NPC circuit can produce three voltage levels at the output: the DC bus plus voltage, zero voltage and DC bus negative voltage. The two-level topology can only connect the output to either the plus bus or the negative bus.

It also ensures higher quality and better harmonics of the line-to-line output voltage, thus reducing the output filter requirement and the associated costs.

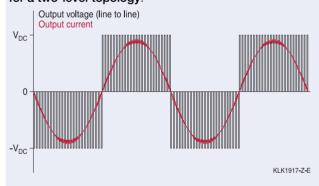
Two-level topology circuit:



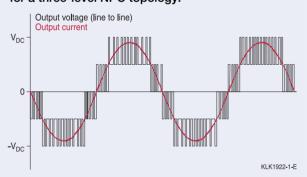
Three-level NPC topology circuit:



Current and switched output voltage for a two-level topology:



Current and switched output voltage for a three-level NPC topology:



Main advantages of the three-level NPC topology are:

- Lower losses: only half of the voltage has to be switched, thus reducing the switching losses in the transistor. Three-level solutions are characterized by reduced circuit losses and higher efficiency, thus supporting energy-saving concepts.
- Smaller output current ripple: the NPC three-level topology has a lower ripple in the output current and half of the output voltage transient thanks to a higher quality output voltage. This improves performance and reduces the internal filter requirement.



System input / number of phases	3-nhase / 3-v	vire; 3-phase /	4-wire					
Rate of harmonic reduction	> 98%	vire, o-priase /	4-WII 6					
Phase compensation current	60 A	120 A	180 A	240 A	300 A			
Neutral lead compensation current* ¹ Input voltage (min. / max.)	180 A 360 A 540 A 720 A 900 A 3P3W device: 180 V 528 V							
	3P4W device: 180 V 460 V							
Inverter technology	i	Three-level NPC topology, IGBT						
Frequency	50/60 Hz ±3	· -						
Reaction time	1 ' '	ate load chang	•					
Steady state response time	1	ady state respo	onse time to full	steady state co	ompensation)			
Switching frequency	24 kHz							
Control frequency	48 kHz							
Harmonic compensation	1 '	· ·	ve harmonic ord					
Power factor correction	i		e current compe	ensation from () 100%			
Weight of a single unit	59 kg 3P3W,	60 kg 3P4W						
Dimensions of a single unit	i	222 mm (w x d	•					
Current transformer	Source or load-side selectable, primary current range 100 A 2500 A, secondary current 1 A							
Overload current	150 A @cf2.5	300 A @cf2.5	450 A @cf2.5	600 A @cf2.5	750 A @cf2.5			
Typical power losses	530 W	1100 W	1700 W	2000 W	2800 W			
Cabinet mounting	Wall**)	Wall**)	Floor	Floor	Floor			
Weight including cabinet	96 kg	160 kg	413 kg	474 kg	535 kg			
Dimensions including cabinet	504 x 290 x 979	504 x 514 x 979	600 x 805 x 2095	600 x 805 x 2095	600 x 805 x 2095			
Air flow rate	470 cfm	940 cfm	1410 cfm	1880 cfm	2350 cfm			
Interface	Ethercat 100	Mbit/s, USB, a	ctive sensor bu	s, display bus				
Ambient temperature	-10 +40 °C	C full performar	nce, up to +55 °	C derating 2%	/K			
Protection class	IP20 for module and panels, IP54 for floor-mounted panels is optionally available on request							
Panel color	RAL7035							
Humidity	95% non-condensing							
Self-protection	Yes							
Overheating protection	Yes							
Overvoltage and undervoltage protection	Yes							
Noise level	< 56 dB up to	o < 69 dB (dep	ending on mode	el and load cor	iditions)			
Altitude	Max. 4000 m (1% power derating for each additional 100 m, between 1500 m and 4000 m)							
Standards / recommendations specifying limits for harmonics in networks or units	IEC 61000-2-2, IEC 61000-2-4, IEC 61000-3-2, IEC 61000-3-12, IEC 61000-3-3, EN 50160, TOR D2, IEEE 519-1992, G5/4 and D.A.CH.CZ							
Design standards	EN 50178, EN 61439-1, EN 61439-2, EN 61000-6-2, EN 61000-6-4, EN 55011							

^{*)} In the case of a 3P4W device

^{**)} Floor-mounting upon request



400 V PQSine series – 3P4W systems ⁷								
Туре	Rated filter current A	System max. vo		Mounting variant	Approx. weight	Approx. dimensions (w x d x h)	Ordering code	
PQSW4060N344	60	180	460	Wall-mounted	96	504 x 290 x 979	B44066F4060N344	
PQSW4120N344	120	180	460	Wall-mounted	160	504 x 514 x 979	B44066F4120N344	
PQSF4180N315	180	180	460	Floor-mounted	413	600 x 805 x 2095	B44066F4180N315	
PQSF4240N315	240	180	460	Floor-mounted	474	600 x 805 x 2095	B44066F4240N315	
PQSF4300N315	300	180	460	Floor-mounted	535	600 x 805 x 2095	B44066F4300N315	
PQSF4420N315	420	180	460	Floor-mounted	887	2x 600 x 805 x 2095	B44066F4420N315	
PQSF4540N315	540	180	460	Floor-mounted	948	2x 600 x 805 x 2095	B44066F4540N315	
PQSF4600N315	600	180	460	Floor-mounted	1070	2x 600 x 805 x 2095	B44066F4600N315	

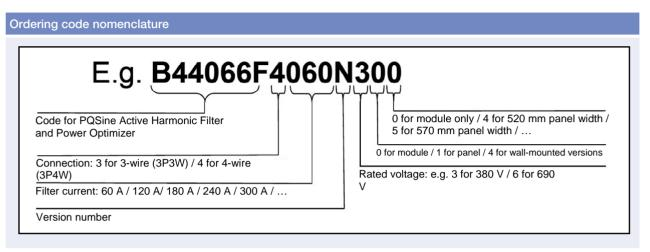
400 V PQSine series – 3P3W systems ¹								
Туре	Rated filter current A	System max. vo		Mounting variant	Approx. weight	Approx. dimensions (w x d x h)	Ordering code	
PQSW3060N344	60	180	528	Wall-mounted	95	504 x 290 x 979	B44066F3060N344	
PQSW3120N344	120	180	528	Wall-mounted	158	504 x 514 x 979,5	B44066F3120N344	
PQSF3180N315	180	180	528	Floor-mounted	410	600 x 805 x 2095	B44066F3180N315	
PQSF3240N315	240	180	528	Floor-mounted	470	600 x 805 x 2095	B44066F3240N315	
PQSF3300N315	300	180	528	Floor-mounted	530	600 x 805 x 2095	B44066F3300N315	
PQSF3420N315	420	180	528	Floor-mounted	880	2x 600 x 805 x 2095	B44066F3420N315	
PQSF3540N315	540	180	528	Floor-mounted	939	2x 600 x 805 x 2095	B44066F3540N315	
PQSF3600N315	600	180	528	Floor-mounted	1060	2x 600 x 805 x 2095	B44066F3600N315	

⁷ All systems include a 7" TFT color control / display unit (touch screen) and the SU sensor unit box. External current transformers are not included.

400 V PQSine series – modules									
Туре	Rated filter current A	System rated min. / max. voltage V		Filter model	weight	Approx. dimensions (w x d x h)	Ordering code		
PQSM4060N300 PQSM3060N300		180 180		3P4W 3P3W		482 x 678 x 222 482 x 678 x 222	B44066F4060N300 B44066F3060N300		

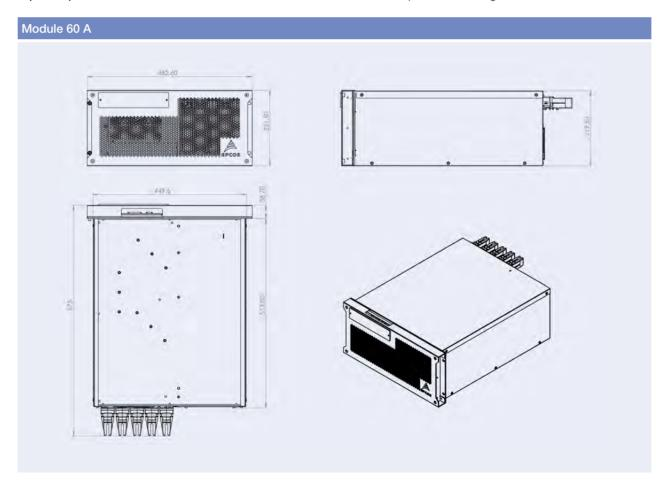
400 V PQSine series – accessories	
Product description	Ordering code
SU sensor unit: connection box for external current sensors (needed for the modules, max. 5 modules per unit)	B44066F8888N230
7" TFT color control / display unit, touch screen	B44066F9007N230
12.1" TFT color control / display unit, touch screen	B44066F9012N230
7" TFT portable and rugged equipment case (for parameterization of the PQSine modules without display, including power supply)	B44066F9907N230
12.1" TFT portable and rugged equipment case (for parameterization of the PQSine modules without display, including power supply)	B44066F9912N230

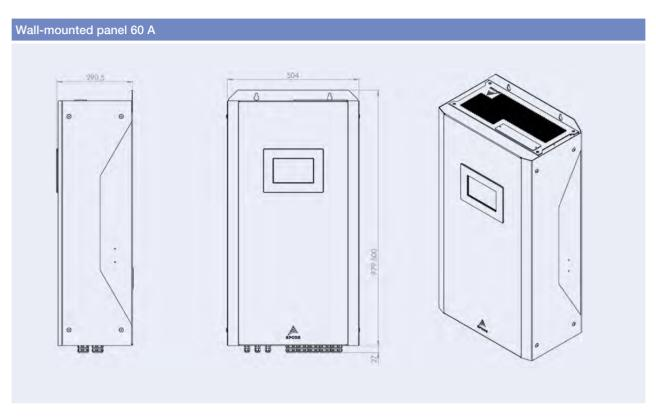
Other types/designs upon request

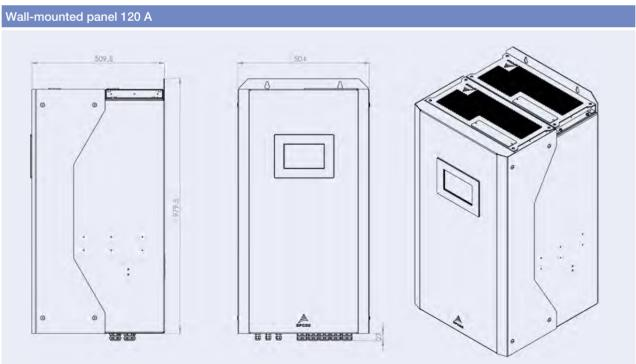


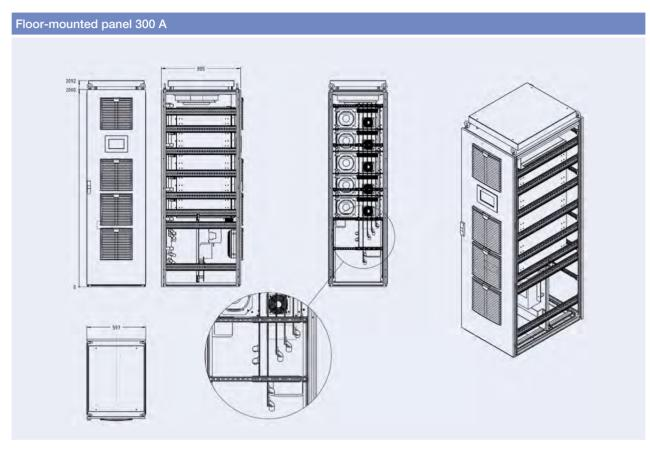
Display of ordering codes for EPCOS products

The ordering code for one and the same product can be represented differently in data sheets, data books, other publications and the website of EPCOS, or in order-related documents such as shipping notes, order confirmations and product labels. The varying representations of the ordering codes are due to different processes employed and do not affect the specifications of the respective products. Detailed information can be found on the Internet under www.epcos.com/orderingcodes











Important information: Some parts of this publication contain statements about the suitability of our products for certain areas of application. These statements are based on our knowledge of typical requirements that are often placed on our products. We expressly point out that these statements cannot be regarded as binding statements about the suitability of our products for a particular customer application. It is incumbent on the customer to check and decide whether a product is suitable for use in a particular application. This publication is only a brief product survey which may be changed from time to time. Our products are described in detail in our data sheets. The Important notes (www.epcos.com/ImportantNotes) and the product-specific Cautions and warnings must be observed. All relevant information is available through our sales offices.