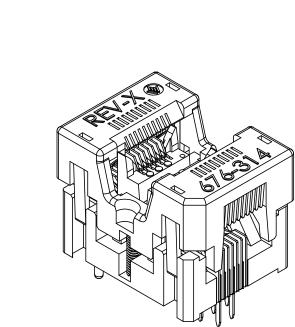
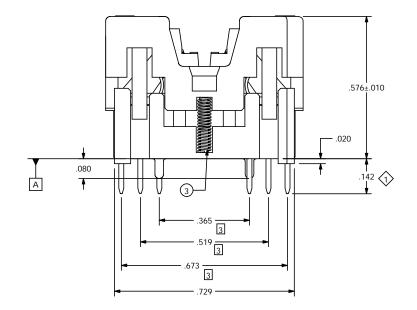
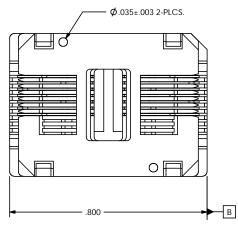


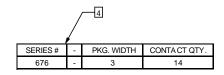
SOCKET IN CLOSED POSITION WITH CUSTOMERS DEVICE.

SECTION A-A SOCKET FULLY ACTUATED WITH CUSTOMERS DEVICE.





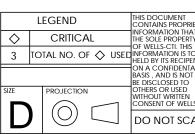




5 NOSE TO NOSE DIMENSION WITH OUT DEVICE
4 MARK IN .079 (2.0mm) HIGH LETTERS IN APPROXIMATE LOCATION AS SHOWN. INSERT THE REVISION LETTER OF THIS DRAWING IN PLACE OF THE LETTER "X". THE TABLE SHOWS THE SIGNIFANCE OF THE PART NUMBER PRINTING.

3 <u>-</u> .003 B

 SOPCKET MUST MEET REQUIREMENTS OF WELLS-CTI ENG. SPEC #ES-P-676.
AFTER ASSEMBLY CONTACT TAILS MUST MEET POSITIONAL TOL. PER PIN GAGE #T-0689. $\langle 3 \rangle$



	A C P REV DATE BY E	CN# REV DATE BY ECN# REV DATE BY ECN#
$\frac{1}{10000000000000000000000000000000000$		
$\frac{1}{10000000000000000000000000000000000$		
$\frac{1}{10000000000000000000000000000000000$		
$\frac{1}{10000000000000000000000000000000000$		(h 042, 002 2 DLCS
$\frac{1}{10000000000000000000000000000000000$		\$.043±.003 2-PLC3.
$\frac{1}{10000000000000000000000000000000000$	· · · · · · · · · · · · · · · · · · ·	
50% 0 0 0 0 7 CENERS © 0256-114 00056-114 0	Î I	
50% 0 0 0 0 7 CENERS © 0256-114 00056-114 0		
50% 0 0 0 0 7 CENERS © 0256-114 00056-114 0		
$\frac{1}{1000} = \frac{1}{100} + 1$.509	O 7 CENTERS @
$\frac{1}{10000000000000000000000000000000000$		
$\frac{1}{10000000000000000000000000000000000$		
$\frac{1}{10000000000000000000000000000000000$	↓ ⊕	
$\frac{1}{10000000000000000000000000000000000$		
$\frac{1}{10000000000000000000000000000000000$.365 ———
$\frac{1}{10000000000000000000000000000000000$	51	0
EDOTPRINT BORDENI AS VIEWED LOCKING DOWN ROM TOP OF SOCKET: RECOMMENDED HOLE PATTERN	Ic	
POOTRRINT AS WEWED LOOKING DOWN PROM 100 07 SOCKET. RECOMMENDED HOLE PATTERN		.673 —
POOTRRINT AS WEWED LOOKING DOWN PROM 100 07 SOCKET. RECOMMENDED HOLE PATTERN		
$\frac{1}{1000} = \frac{1}{1000} = 1$		
Image: Customers device Image: Customers device <td>RECOMMEND</td> <td>ed hole pattern</td>	RECOMMEND	ed hole pattern
Image: Customers device Image: Customers device <td></td> <td></td>		
Image: Customers device Image: Customers device <td></td> <td></td>		
Image: Customers device Image: Customers device <td></td> <td></td>		
Image: Customers device Image: Customers device <td></td> <td></td>		
Image: constraint of the second se	213 193	
.258 .246 .173 .246 .173		0070
226 113 CUSTOMERS DEVICE 012 007 007 012 007 012 007 013 007 014 007 015 007 016 007 017 007 018 007 019 007 011 007 011 007 011 007 011 007 011 007 011 007 011 007 011 007 011 007 011 007 011 007 011 008 011 008 011 008 011 008 0110 008 0110 008 0110 008 0110 008 0110 008 0110 008		ſ
CUSTOMERS DEVICE 012 .007 0.256 Image: Customers device 0.12 .007 0.0256 Image: Customers device 0.017 0.017 0.0256 Image: Customers device 0.017 0.017 0.0256 Image: Customers device 0.017 0.017 0.016 0.016 Image: Customers device 0.017 0.011 0.0256 0.011 0.011 Image: Customers device 0.011		
Internet Date Output Date Output Date Output Date CAN NUMBER Customer and the second	.240	
ITEM PART NUMBER QTY. DESCRIPTION 1 9473001 1 BASE 2 9606001 1 LID 3 2076001 2 SPRING 4 1108X13 4 CONTACT 5 1108X12 6 CONTACT 6 1108X11 4 CONTACT 0FWELLS-CTI. THS MATERIAL / FINISH DRAWN BATE 0FWELLS-CTI. THS CHECKED DATE PART NAME 0FWELLS-CTI. THS ENGINEER DATE PART NUMBER REV. 0FNORMATION IS TO DE ENGINEER DATE PART NUMBER REV. 0FNORMATION IS TO DE ENGINEER DATE PART NUMBER REV. 0FASC.AND IS NOT TO FORS.AVD IS NOT TO B.M. 8-2-96 SCALE 5:1 UNITS: In 0FNORMATION WRITELS.CTI. XXX ±.005		۲.
ITEM PART NUMBER QTY. DESCRIPTION 1 9473001 1 BASE 2 9606001 1 LID 3 2076001 2 SPRING 4 1108X13 4 CONTACT 5 1108X12 6 CONTACT 6 1108X11 4 CONTACT 0FWELLS-CTI. THS MATERIAL / FINISH DRAWN BATE 0FWELLS-CTI. THS CHECKED DATE PART NAME 0FWELLS-CTI. THS ENGINEER DATE PART NUMBER REV. 0FNORMATION IS TO DE ENGINEER DATE PART NUMBER REV. 0FNORMATION IS TO DE ENGINEER DATE PART NUMBER REV. 0FASC.AND IS NOT TO FORS.AVD IS NOT TO B.M. 8-2-96 SCALE 5:1 UNITS: In 0FNORMATION WRITELS.CTI. XXX ±.005		
ITEM PART NUMBER QTY. DESCRIPTION 1 9473001 1 BASE 2 9606001 1 LID 3 2076001 2 SPRING 4 1108X13 4 CONTACT 5 1108X12 6 CONTACT 6 1108X11 4 CONTACT 0FWELLS-CTI. THS MATERIAL / FINISH DRAWN BATE 0FWELLS-CTI. THS CHECKED DATE PART NAME 0FWELLS-CTI. THS ENGINEER DATE PART NUMBER REV. 0FNORMATION IS TO DE ENGINEER DATE PART NUMBER REV. 0FNORMATION IS TO DE ENGINEER DATE PART NUMBER REV. 0FASC.AND IS NOT TO FORS.AVD IS NOT TO B.M. 8-2-96 SCALE 5:1 UNITS: In 0FNORMATION WRITELS.CTI. XXX ±.005		
ITEM PART NUMBER QTY. DESCRIPTION 1 9473001 1 BASE 2 9606001 1 LID 3 2076001 2 SPRING 4 1108X13 4 CONTACT 5 1108X12 6 CONTACT 6 1108X11 4 CONTACT 0FWELLS-CTI. THS MATERIAL / FINISH DRAWN BATE 0FWELLS-CTI. THS CHECKED DATE PART NAME 0FWELLS-CTI. THS ENGINEER DATE PART NUMBER REV. 0FNORMATION IS TO DE ENGINEER DATE PART NUMBER REV. 0FNORMATION IS TO DE ENGINEER DATE PART NUMBER REV. 0FASC.AND IS NOT TO FORS.AVD IS NOT TO B.M. 8-2-96 SCALE 5:1 UNITS: In 0FNORMATION WRITELS.CTI. XXX ±.005		
ITEM PART NUMBER QTY. DESCRIPTION 1 9473001 1 BASE 2 9606001 1 LID 3 2076001 2 SPRING 4 1108X13 4 CONTACT 5 1108X12 6 CONTACT 6 1108X11 4 CONTACT 0FWELLS-CTI. THS MATERIAL / FINISH DRAWN BATE 0FWELLS-CTI. THS CHECKED DATE PART NAME 0FWELLS-CTI. THS ENGINEER DATE PART NUMBER REV. 0FNORMATION IS TO DE ENGINEER DATE PART NUMBER REV. 0FNORMATION IS TO DE ENGINEER DATE PART NUMBER REV. 0FASC.AND IS NOT TO FORS.AVD IS NOT TO B.M. 8-2-96 SCALE 5:1 UNITS: In 0FNORMATION WRITELS.CTI. XXX ±.005		臣
ITEM PART NUMBER QTY. DESCRIPTION 1 9473001 1 BASE 2 9606001 1 LID 3 2076001 2 SPRING 4 1108X13 4 CONTACT 5 1108X12 6 CONTACT 6 1108X11 4 CONTACT 0FWELLS-CTI. THS MATERIAL / FINISH DRAWN BATE 0FWELLS-CTI. THS CHECKED DATE PART NAME 0FWELLS-CTI. THS ENGINEER DATE PART NUMBER REV. 0FNORMATION IS TO DE ENGINEER DATE PART NUMBER REV. 0FNORMATION IS TO DE ENGINEER DATE PART NUMBER REV. 0FASC.AND IS NOT TO FORS.AVD IS NOT TO B.M. 8-2-96 SCALE 5:1 UNITS: In 0FNORMATION WRITELS.CTI. XXX ±.005	CUSTOMERS DEVICE	.0120256
Image: 1 9473001 1 BASE 2 9606001 1 LID 3 2076001 2 SPRING 4 1108X13 4 CONTACT 5 1108X12 6 CONTACT 6 1108X11 4 CONTACT 1008X11 4 CONTACT 0 1008X11 4 CONTACT 0 0 1008X11 4 CONTACT 0 0 007 WELLS ENC 0 0 0 0 007 WELLS ENC 0 0 0 0 0 0 0108X170N IS NOTIO ENG. 0 0 0 0 0 0 0 0 0 0 0 0 <td></td> <td></td>		
Image: 1 9473001 1 BASE 2 9606001 1 LID 3 2076001 2 SPRING 4 1108X13 4 CONTACT 5 1108X12 6 CONTACT 6 1108X11 4 CONTACT 1008X11 4 CONTACT 0 1008X11 4 CONTACT 0 0 1008X11 4 CONTACT 0 0 007 WELLS ENC 0 0 0 0 007 WELLS ENC 0 0 0 0 0 0 0108X170N IS NOTIO ENG. 0 0 0 0 0 0 0 0 0 0 0 0 <td></td> <td>1 1</td>		1 1
Image: 1 9473001 1 BASE 2 9606001 1 LID 3 2076001 2 SPRING 4 1108X13 4 CONTACT 5 1108X12 6 CONTACT 6 1108X11 4 CONTACT 1008X11 4 CONTACT 0 1008X11 4 CONTACT 0 0 1008X11 4 CONTACT 0 0 007 WELLS ENC 0 0 0 0 007 WELLS ENC 0 0 0 0 0 0 0108X170N IS NOTIO ENG. 0 0 0 0 0 0 0 0 0 0 0 0 <td></td> <td></td>		
Image: 1 9473001 1 BASE 2 9606001 1 LID 3 2076001 2 SPRING 4 1108X13 4 CONTACT 5 1108X12 6 CONTACT 6 1108X11 4 CONTACT 1008X11 4 CONTACT 0 1008X11 4 CONTACT 0 0 1008X11 4 CONTACT 0 0 007 WELLS ENC 0 0 0 0 007 WELLS ENC 0 0 0 0 0 0 0108X170N IS NOTIO ENG. 0 0 0 0 0 0 0 0 0 0 0 0 <td></td> <td></td>		
Image: 1 9473001 1 BASE 2 9606001 1 LID 3 2076001 2 SPRING 4 1108X13 4 CONTACT 5 1108X12 6 CONTACT 6 1108X11 4 CONTACT 1008X11 4 CONTACT 0 1008X11 4 CONTACT 0 0 1008X11 4 CONTACT 0 0 007 WELLS ENC 0 0 0 0 007 WELLS ENC 0 0 0 0 0 0 0108X170N IS NOTIO ENG. 0 0 0 0 0 0 0 0 0 0 0 0 <td></td> <td></td>		
Image: Construct of Wells-CTI Material / Finish Drawn Date PART NAME Wells-CTI South Bend Information is to be finded by the South Day		
Inits DOCUMENT CONTAINS PROPRIETARY INFORMATION INTAT IS THE SOLE PROPERTY OF WELLS-CTI. THIS INFORMATION IS TO BE HED BY ITS RECIPENT ON A CONFIDENTAL BASIS, AND IS NOT TO BE DISCLOSED TO OTHERS OR USED WITHOUT WRITEN CONSENT OF WELLS-CTI. INFORMATION IS TO BE HED BY ITS RECIPENT ON A CONFIDENTAL BASIS, AND IS NOT TO BE DISCLOSED TO OTHERS OR USED WITHOUT WRITEN CONSENT OF WELLS-CTI. INFORMATION IS TO BE REFERENCE CONSENT OF WELLS-CTI. INFORMATION IS TO BE B.M. 0 ATE BASIS, AND IS NOT TO BE DISCLOSED TO OTHERS OR USED WITHOUT WRITEN CONSENT OF WELLS-CTI. INFORMATION IS TO BE INFORMATION		2 9606001 1 LID
INFORMATION INT CONTANTS PROPRIETARY INFORMATION THAT IS THE SOLE PROPERTY OF WELLS-CTI. THIS MATERIAL / FINISH DRAWN INFORMATION THAT IS THE SOLE PROPERTY OF WELLS-CTI. THIS DRAWN KEN M. DATE 8-1-96 WELLS-CTI. 8-1-96 SOUTH BEND NOT SOLE 14 LD 2256 PTICH, 250 WIDE PKG. OF WELLS-CTI. THIS DIVEORMATION IS TO BE HELD BY TIS RECIPENT ON A CONFIDENTIAL BASIS, AND IS NOT TO BE DISCLOSED TO OTHERS OR USED WITHOUT WRITTEN CONSENT OF WELLS-CTI. REFERENCE P.C. DATE B.M. PART NAME 8-2-96 PART NUMBER PART NUMBER B.2-96 REFV. 676-3140111 DO NOT SC ALE XXX ±.005 XXX ±.005 XXX MFG. ENGR. DATE CAD NUMBER NUTER DO TO		
THIS DOCUMENT CONTAINS PROPRIETARY INFORMATION THAT IS THE SOLE PROPERTY OF WELLS-CTI. THIS INFORMATION IS DE HELD BY ITS RECIPENT ON A CONFIDENTIAL BASIS, AND IS NOT TO BE DISCLOSED TO OTHERS OR USED WITHOUT WRITEN CONSENT OF WELLS-CTI. MATERIAL / FINISH MATERIAL / FINISH DATE KEN M. DATE 8-1-96 WELLS-CTI. SOUTH BEND INDIANA DATE WELLS-CTI. SOUTH BEND INDIANA USA PROJECT / SERES BASIS, AND IS NOT TO DE DISCLOSED TO OTHERS OR USED WITHOUT WRITEN CONSENT OF WELLS-CTI. REFERENCE P.C. DATE 8-2-96 PART NAME 14 LD .0256 PITCH, .250 WIDE PKG. TSOP / SSOP SOCKET PROJECT / SERES CONSENT OF WELLS-CTI. PROJECT / SERES 8.M. B-2-96 PART NUMBER 8-2-96 REV. 676-3140111 DO NOT SC ALE XXX ±.005 MFG. ENGR. DATE CAD NUMBER NUMER		
INFORMATION IHAT IS THE SOLE PROPERTY OF WELLS-CTI. THIS INFORMATION IS TO BE HELD BY ITS RECIPENT ON A CONFIDENTIAL BASIS, AND IS NOT TO BE DISCLOSED TO OTHERS OR USED WITHOUT WRITTEN CONSENT OF WELLS-CTI. REFERENCE FREE ENGINEER K.W. 0-1-9'0 A subsidiary of PCD inc. USA 00 A CONFIDENTIAL BASIS, AND IS NOT TO BE DISCLOSED TO OTHERS OR USED WITHOUT WRITTEN CONSENT OF WELLS-CTI. REFERENCE FREE SCALE K.W. 8-2-96 PART NAME TSOP / SSOP SOCKET NIDE PKG. 00 A CONFIDENTIAL BE DISCLOSED TO OTHERS OR USED WITHOUT WRITTEN CONSENT OF WELLS-CTI. PROJECT / SERIES FREE SCALE PART NUMBER SCALE REV. 00 NOT SCALE TOLERANCES XXX ±.015 B.M. 8-2-96 SCALE 5:1 UNITS: In	CONTAINS DEODDIETA DV	
OF WELLS-CIT. THIS DINFORMATION IS TO BE HELD BY ITS RECIPENT ON A CONFIDENTIAL BASIS, AND IS NOT TO BE DISCLOSED TO OTHERS OR USED WITHOUT WRITTEN CONSENT OF WELLS-CIT. REFERENCE FREE	THE SOLE PROPERTY	o-1-90 A subsidiary of PCD inc. USA
ON A CONFIDENTIAL BASIS, AND IS NOT TO BE DISCLOSED TO OTHERS OR USED WITHOUT WRITEN CONSENT OF WELLS-CTI. PROJECT / SERIES 676 PART NUMBER P.C. PART NUMBER 8-2-96 REV. DO NOT SCALE TOLERANCES XXX ±.01 XXX ±.005 B.M. 8-2-96 676-3140111 B2		8-2-96 14 LD .0256 PITCH, .250 WIDE PKG.
BE DISCLOSED TO OTHERS OR USED WITHOUT WRITEN CONSENT OF WELLS-CTI. 676 676-3140111 B2 VITHOUT WRITEN CONSENT OF WELLS-CTI. TOLERANCES XXX ± 01 B.M. 8-2-96 SCALE 5:1 UNITS: In DO NOT SCALE XXX ± 005 MFG. ENGR Date CAD NUMBER DUTESCALE 05	ON A CONFIDENTAL BASIS , AND IS NOT TO PROJECT / SERIES P.C.	8-2-96 PART NUMBER REV.
CONSENT OF WELLS-CTI. XX ± 01 XXX ± 005 MFG_ENGR. DATE CAD NUMBER	BE DISCLOSED TO 676 OTHERS OR USED ENG. SUPRV. WITHOUT WRITTEN TOLERANCES	DATE 676-3140111 B2
	CONSENT OF WELLS-CTI. XX ±.01 XXX ±.005 MEG_ENGP	CONCE ON ONNISIN